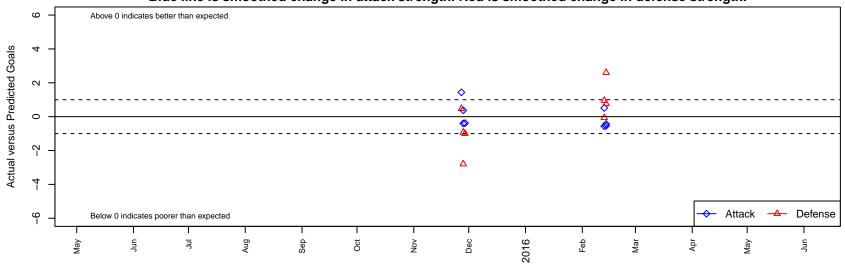
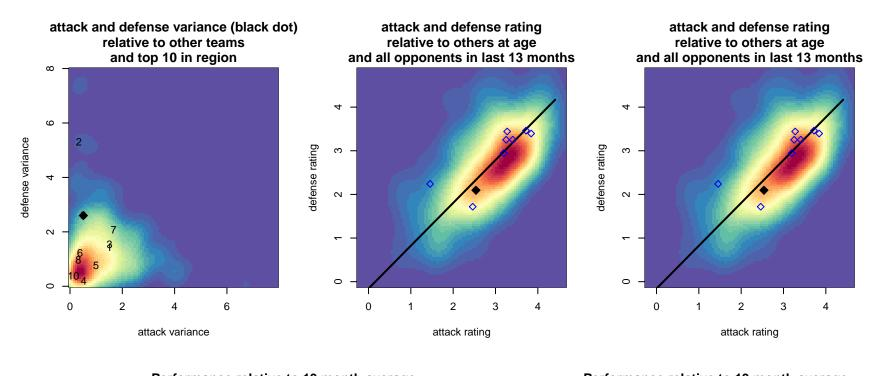
## Colorado Storm 99 South Yellow B98

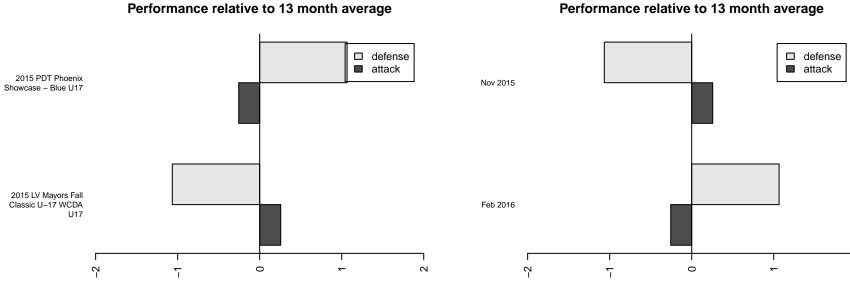
, CO B98 total strength=1468 attack=12.65 defense=8.13 alt names used: COLORADO STORM 99B SOUTH YELLOW (C 2015 LV Mayors Fall Classic U-17 WCDA U17 CO STORM SOUTH 99B SELECT (CO)

Venues played: 2015 PDT Phoenix Showcase - Blue U17

## Colorado Storm 99 South Yellow B98 Dots are actual minus expected GF (blue circles) and GA (red triangles). Blue line is smoothed change in attack strength. Red is smoothed change in defense strength.

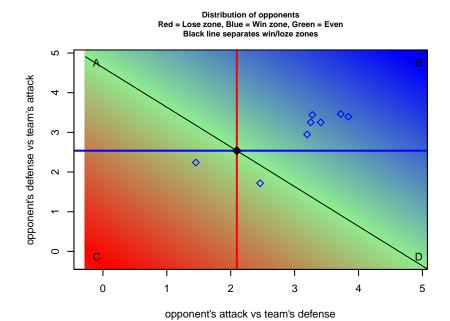






average number of goals per game relative to expected

average number of goals per game relative to expected



olot. A=Neither has attack advantage, B=Opponent has both attack and defense advantage, C=Opponent has both attack and defense disadvantage, D=Both have

date	home		away		venue	pred.home	pred.away
2016-02-14	Colorado Storm 99 South Yellow B98	0	Crossfire Premier B B98	1	2015 PDT Phoenix Showcase - Blue U17	0.54	3.60
2016-02-14	Arsenal Colorado Gold B98	0	Colorado Storm 99 South Yellow B98	1	2015 PDT Phoenix Showcase - Blue U17	0.77	1.43
2016-02-13	EPCSL Southwest Rush 99 B98	3	Colorado Storm 99 South Yellow B98	0	2015 PDT Phoenix Showcase - Blue U17	3.95	0.57
2016-02-13	Rio Rapids SC B99	6	Colorado Storm 99 South Yellow B98	1	2015 PDT Phoenix Showcase - Blue U17	5.94	0.49
2015-11-29	Rio Rapids SC B98	5	Colorado Storm 99 South Yellow B98	0	2015 LV Mayors Fall Classic U-17 WCDA U1	4.00	0.38
2015–11–28	Colorado Storm 99 South Yellow B98	0	Idaho Rush Premier B98	8	2015 LV Mayors Fall Classic U-17 WCDA U1	0.40	5.20
2015–11–28	Central California Aztecs B98	4	Colorado Storm 99 South Yellow B98	1	2015 LV Mayors Fall Classic U-17 WCDA U1	3.07	0.63
2015–11–27	Colorado Storm 99 South Yellow B98	4	Downtown LVSC 99 Academy B98	1	2015 LV Mayors Fall Classic U-17 WCDA U1	2.56	1.47